Features/Benefits

- Round actuator and body
- Nice styling
- Multiple illuminated versions
 available
- IP65 splash proof rubber boot option



Specifications

CONTACT RATING:

UL: 10 AMPS @ 125 VAC, 6 AMPS @ 250 VAC. VDE μ T85: 10 AMPS @ 125 VAC, 6 AMPS @ 250 VAC. ELECTRICAL LIFE: 10,000 make and break cycles at full load. INSULATION RESISTANCE: 10⁸ Ω min.

DIELECTRIC STRENGTH: 1,500 VRMS @ sea level.

Typical Applications

- Appliances, small and large
- Office equipment
- Computers and peripherals



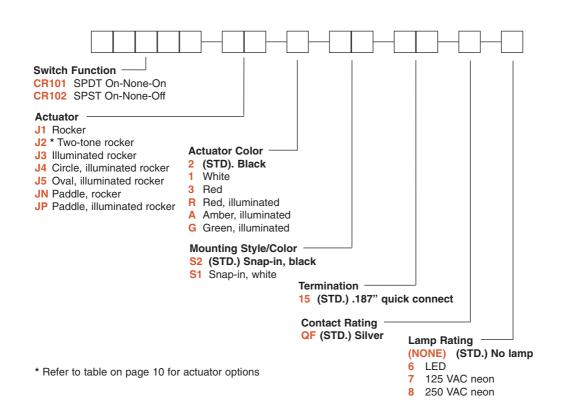
Materials

HOUSING AND ACTUATOR: 6/6 nylon (UL94V-2), matte finish. ILLUMINATED ACTUATOR: Polycarbonate, matte finish. CENTER CONTACTS: Silver plated, copper alloy. END CONTACTS: Silver plated AgSn0₂ln0₃. ALL TERMINALS: Silver plated, copper alloy.

NOTE: Specifications and materials listed above are for switches with standard options. For information on specific and custom switches, consult Customer Service Center.

Build-A-Switch

To order, simply select desired option from each category and place in the appropriate box. Available options are shown and described on pages 8 thru 10. For additional options not shown in catalog, consult Customer Service Center.



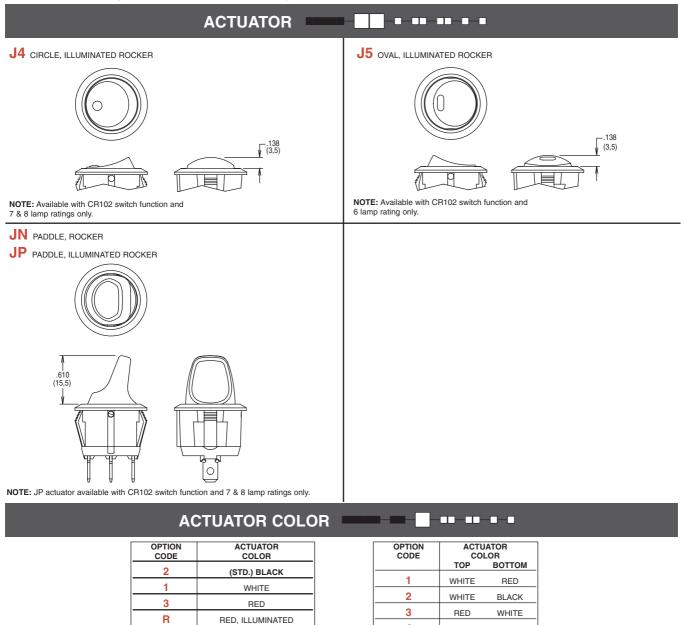


Cannon

Dimensions are shown: Inch (mm) Dimensions subject to change

		SWIT	CH FUN	CTION				
		SWITCH FUNCTION		CONNECTED TERMINALS				
NO.								*
POLES	MODEL NO.	C&K r	narking on opposi	ite side	C&K ma	rking on opposite s	side	SCHEMATIC
	CR101	ON	NONE	ON				
SP	CR102	ON	NONE	OFF	2-3	N/A	2-1	OR For 7 & 8 Illuminated Versions
			.906 DIA. (#23,0) (2,0) 1 2 1 2 1 2 1 4 1 2 1 4 1 4 1 4 1 4 1 4 1 4 1 4 1 4 1 4 1 4	3 030 (0,8) (7,1)	.421 (10,7) (2,0) (2,0) (2,0) (2,0) (2,0) (2,0) (2,0) (1) (4,	780 DIA. (\$19,8)	086 DIA.	

	ACTUATOR		
J1 ROCKER J3 ILLUMINATED ROCKER	(3,5)	J2 TWO-TONE ROCKER	√ ⁻¹³⁸ (3.5)
ITT Industries	Cannon		Dimensions are shown: Inch (mm) Dimensions subject to change



MOUNTING	STYLE/COLO	Л

AMBER, ILLUMINATED

GREEN, ILLUMINATED

.780 DIA. (ø19,8)



BLACK

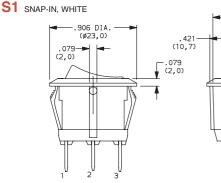
BLACK

4

5

J2 actuator only

S2 (STD.) SNAP-IN, BLACK



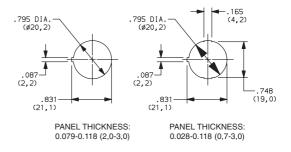
Α

G

PANEL MOUNTING

WHTE

RED

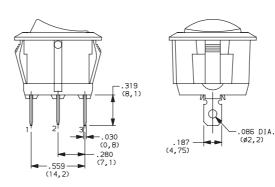


Dimensions are shown: Inch (mm) Dimensions subject to change

ITT Industries

Cannon

15 (STD.) .187" QUICK CONNECT



CONTACT MATERIAL

OPTION CODE	CONTACT AND TERMINAL MATERIAL		RATINGS
QF (STD.)	SILVER	POWER	16 AMPS @ 125 VAC; 10 AMPS @ 250 VAC (_@ C ଲ us)
			10 AMPS @ 125 VAC; 6 AMPS @ 250 VAC (VDE) µ T85

LAMP RATING

(NONE) (STD.) NO LAMP

6 LED RATING @ 10 mA V_f=1.85V

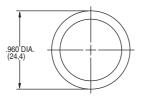
7 125 VAC 33kΩ NEON

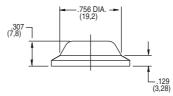
8 250 VAC 150kΩ NEON

NOTE: Lamp rating for J3 actuator option.

ACCESSORIES

377C00000 IP65 SPLASH PROOF RUBBER BOOT







Cannon

Dimensions are shown: Inch (mm) Dimensions subject to change